
MEMS 96X96 OPTICAL SWITCHING SYSTEM

OSS Model, Single Mode Fiber, Network Grade



DiCon's Optical Switching System (OSS) is an all-optical non-blocking cross-connect switch. This rack-mount device is designed with DiCon's proprietary 3D MEMS mirror technology and delivers industry-leading optical performance. The unit works without any position sensor or feedback loop, and the optical signals can pass through the equipment without any observable dithering artifacts. The OSS can switch repeatedly with great accuracy and maintain long-term connectivity with superior stability even when there is no optical signal in the fiber.

The chassis is compact, taking minimal rack space. It is also lightweight and can be picked up easily for installation. The OSS comes with multiple control interfaces so authorized administrators can automate network management and set user permissions in a Software Defined Network (SDN). This product can be ordered in standard simplex or duplex configurations, and customized port arrangements are available upon request. Optical power monitors and attenuators can be added to each path as options.

Key Features

- Market Leading Performance with Recognized Reliability
- · Low Loss with High Stability & No Dithering Artifacts
- Compact, Lightweight, Easy to Transport
- Switches Fast & Consumes Low Power •
- Operates Bi-Directionally & Works with Dark Fibers
- Supports Software Defined Networks

Applications

- Optical Network Management
- **Quantum Communications** ٠
- Data Center Interconnect
- AI (Artificial Intelligence) Networks
- LLM (Large Language Models) Machine Training
- Cyber Security & Monitoring ٠
- Network Test Automation

ORDERING INFORMATION

		OSS - N 9	
	Grade		
	N	Network	
	Configuration		
	S96x96 SMxN D96 D#	Simplex 96x96 Simplex (M, N≤96) Duplex 96 Ports Duplex (#≤96)	
	Function		
Duplex D	S SA MS MSA SN SAN MSAN D DA DA DA DA P DAP	Matrix Switch Only VOA Only M Side Power Monitor M Side Power Monitor & VOA N Side Power Monitor N Side Power Monitor & VOA Both Sides Power Monitor & VOA Both Sides Power Monitor & VOA Matrix Switch Only VOA Only Power Monitor (B Ports / Outputs) Power Monitor & VOA (B Ports / Outputs) e	
	9	9/125 μm SMF	
	-	options available upon request	
	Test Wave	elength	
	0 C L *Use "/" to a	1310 nm 1550 nm 1590 nm <i>dd multiple wavelengths. E.g., O/C or O/C/L</i>	
	Chassis H	Height	
	2U 3U 4U *Contact Sa	2U 3U 4U les for assistance	
	Power		
	A1 D1 A2 D2 Connecto	AC 100-240V Single DC -48V Single AC 100-240V Redundant DC -48V Redundant or Type	
	LC	LC/UPC	
	LC/APC RLC RLC/APC HLC HLC/APC M8 M12 *Other conn	LC/APC LC/UPC on Removable Panel LC/APC on Removable Panel High Density LC UPC High Density LC APC MTP/MPO-8 APC MTP/MPO-12 APC ector types available upon request	
	Connecto	r Location	



Front

F

R

MEMS 96X96 OPTICAL SWITCHING SYSTEM

OSS Model, Single Mode Fiber, Network Grade

OPTICAL SPECIFICATIONS¹

Operating Wavelength	1260 to 1675 nm
Insertion Loss ²	< 1.2 dB
Insertion Loss (with 1 OPM) ²	< 1.5 dB
Insertion Loss (with 2 OPM) ²	< 1.8 dB
Loss Repeatability ³	+/- 0.03 dB
Connection Stability ^{4,5}	+/- 0.03 dB
PDL⁵	< 0.1 dB
PDL with OPM ⁵	< 0.3 dB
WDL ^{5,6}	< 0.3 dB
Crosstalk⁵	< -60 dB
Data Latency⁵	< 15 ns
Back Reflection	< -50 dB
Optical Transition Time ^{5,7}	< 25 ms
Switch Lifetime	> 1 Billion Cycles
Input Power Range	Dark to +27 dBm
OPM Dynamic Range	-50 to +22 dBm
OPM Relative Accuracy	+/-0.2 dB @ > -30dBm +/-0.5 dB @ > -50dBm

1. Measured separately for each Test Wavelength

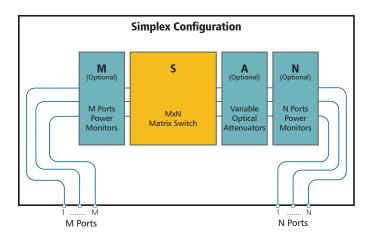
2. Measured with 3-jumper method or equivalent. See TIA/EIA 526-7.

3. Over 100 cycles

4. 1 Hz sampling rate for 15 min

6. Test Wavelength +-20nm

 Optical transition time for all ports switching concurrently, not including command processing overhead



ELECTRICAL SPECIFICATIONS

Power Consumption ⁸	< 40W Steady State < 45W at Startup
Power Supply Options	Redundant Power Supply, 100-240 VAC or -48 VDC
Network Interface Card	RJ45 Dual Redundant Gigabit Ethernet
SDN & Automation Interfaces	REST API, NETCONF, SNMPv3, TL1, Web GUI, RS232

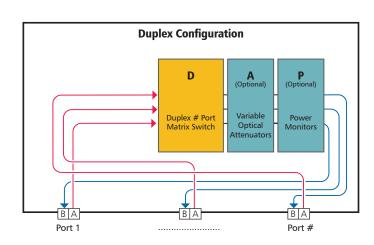
8. Power is measured with 2 OPM

ENVIRONMENTAL SPECIFICATIONS

Operating Temperature	0 to 50°C, < 85% RH
Storage Temperature	-40 to 70°C, < 40% RH

MECHANICAL SPECIFICATIONS

19" Chassis Depth	559 mm (22")
19" Chassis Height	2U (with LC)



^{5.} Met by design, not measured